PacJam: Securing Dependencies Continuously via Package-Oriented Debloating

Pardis Pashakhanloo pardisp@seas.upenn.edu University of Pennsylvania

Anthony Canino University of Pennsylvania acanino@seas.upenn.edu Aravind Machiry Purdue University amachiry@purdue.edu

Kihong Heo KAIST kihong.heo@kaist.ac.kr

Mayur Naik University of Pennsylvania mhnaik@seas.upenn.edu Hyonyoung Choi University of Pennsylvania hyonchoi@seas.upenn.edu

Insup Lee University of Pennsylvania lee@cis.upenn.edu

ABSTRACT

Real-world software is usually built on top of other software provided as packages that are managed by package managers. Package managers facilitate code reusability and programmer productivity but incur significant software bloat by installing excessive dependent packages. This "dependency hell" increases potential security issues and hampers rapid response to newly discovered vulnerabilities. We propose a package-oriented debloating framework, PACJAM, for adaptive and security-aware management of an application's dependent packages. PACJAM improves upon existing debloating techniques by providing a configurable fallback mechanism via post-deployment policies. It also elides the need to completely specify the application's usage scenarios and does not require runtime support. Moreover, PACJAM enables to rapidly mitigate newly discovered vulnerabilities with minimal impact on the application's functionality. We evaluate PACJAM on 10 popular and diverse Linux applications comprising 575K-39M SLOC each. Compared to a stateof-the-art approach, piecewise debloating, PACJAM debloats 66% of the packages per application on average, reducing the attack surface by removing 46% of CVEs and 69% (versus 66%) of gadgets, with significantly less runtime overhead and without the need to install a custom loader.

CCS CONCEPTS

- Software and its engineering \rightarrow Software maintenance tools; Security and privacy \rightarrow Software security engineering; Vulnerability scanners.
- KEYWORDS

software debloating; post-deployment policies

Permission to make digital or hard copies of all or part of this work for personal or classroom use is granted without fee provided that copies are not made or distributed for profit or commercial advantage and that copies bear this notice and the full citation on the first page. Copyrights for components of this work owned by others than ACM must be honored. Abstracting with credit is permitted. To copy otherwise, or republish, to post on servers or to redistribute to lists, requires prior specific permission and/or a fee. Request permissions from permissions@acm.org.

ASIA CCS '22, May 30-June 3, 2022, Nagasaki, Japan © 2022 Association for Computing Machinery. ACM ISBN 978-1-4503-9140-5/22/05...\$15.00 https://doi.org/10.1145/3488932.3524054

ACM Reference Format:

Pardis Pashakhanloo, Aravind Machiry, Hyonyoung Choi, Anthony Canino, Kihong Heo, Insup Lee, and Mayur Naik. 2022. PACJAM: Securing Dependencies Continuously via Package-Oriented Debloating. In *Proceedings of the 2022 ACM Asia Conference on Computer and Communications Security (ASIA CCS '22), May 30-June 3, 2022, Nagasaki, Japan.* ACM, New York, NY, USA, 14 pages. https://doi.org/10.1145/3488932.3524054

1 INTRODUCTION

The essence of software debloating is the removal of code artifacts that are not needed for certain use-cases of an application. In recent years, it has emerged as a promising approach to hardening security by removing excess code [1, 2, 9, 17, 19, 21, 23, 26], which can be done at various granularities of code artifacts such as basic blocks [23], functions [1], or groups of functions [21].

Software debloating has not gained widespread use despite its security benefits. We argue that a debloating technique must simultaneously satisfy the following criteria to be practical: i) it must provide a configurable fallback mechanism, ii) it must not require the complete specification of *all* usage scenarios, and iii) it must not require runtime support. As shown in Table 1, however, none of the existing techniques meet all of these desired criteria.

Since debloating techniques cannot be perfect¹, they should have a *fallback* mechanism to handle the execution of the application when debloated code is required. Moreover, the mechanism should be configurable; as we argue in Section 3.2, users may have different requirements on fallback mechanisms for different applications. A recent technique, BlankIt [17] provides a fallback mechanism, but it is not configurable. Moreover, it needs runtime support for dynamic binary instrumentation using Pin [14], which introduces high performance overhead [31] and various compatibility issues [5], hindering its use in a real-world deployment.

Most existing debloating techniques do not provide any fall-back mechanism. Instead, they require a specification of expected application usage scenarios (usually in the form of test cases) so that the application can be trimmed *to include only code needed for the specified usage scenarios*. However, it is difficult to anticipate

¹Perfect debloating corresponds to dead-code elimination. The debloating techniques we are concerned with may alter the application's functionality by removing live code, i.e., code that is needed by an execution.

all possible usage scenarios of an application. Piecewise debloating [21] and tree shaking for JavaScript ² avoid this requirement by using a static dependency graph. However, the dependency graph may be unsound for real-world applications [24]. Consequently, the trimmed applications may fail to execute as a result of aggressively debloating the necessary code.

Furthermore, *none* of the existing techniques provide support for automated rapid security response by neutralizing newly-discovered but unpatched vulnerabilities. This is a growing problem as shown by recent studies that there is a considerable delay between the public disclosure of vulnerabilities and the issue of patches [10, 13, 15].

In this paper, we propose PACJAM, a package-level debloating framework that overcomes the above limitations. Existing techniques debloat a single target program at a time whereas most modern applications are built atop tens or even hundreds of *software packages*. Installing and updating such applications on endusers' machines is automated by *package managers* (e.g., APT for Debian Linux, Homebrew for MacOS, NPM for JavaScript, PIP for Python, etc.). Package managers play an instrumental role in managing dependencies and conflicts between packages. For example, Chromium version 57.0 for Linux directly depends on 39 other packages. The APT package manager resolves all the indirectly dependent packages and eventually installs 298 packages.

Package-level software bloat leads to numerous security problems besides space and performance issues. First, end-users are exposed to many potentially vulnerable packages installed under the hood. Second, malicious actors can cause widespread damage through popular dependent packages³. Third, since each package is typically developed by a different vendor, it is challenging to keep track of and rapidly handle new vulnerabilities, especially when multiple packages are involved. For example, a recent vulnerability in VLC, a widely used media player, turned out to be a problem in a third-party package that is only used when video files in a certain format (.mkv) are played. The bug report was finally resolved a month after its public disclosure⁴. Package-level bloat causes numerous other complications, including larger software footprints, inefficient dependency installations, and complex inter-package dependencies that often result in dependency conflicts when they are updated.

We argue that debloating at the package level enables a generic debloating solution that is applicable to a wide range of applications. The resulting technique can be easily integrated into existing package managers, enabling it to be transparent and flexible to users. Moreover, as we show in this work, it allows us to develop a practical system for providing an automated rapid response to newly-discovered and unpatched vulnerabilities—a growing problem that is ignored by all existing debloating techniques.

First, PAcJam removes all statically unreachable packages. These are packages that are included in the application but not in its static call graph. Our implementation uses SVF, a static value-flow analyzer, to construct such a call graph. On average, this removes 58% of the packages per application, confirming another recent study

Second, if an application has a set of common usage scenarios—i.e., application use-cases, PACJAM uses a tracer to monitor the application and collect packages that are exercised in those use-cases. Packages that are statically reachable but not exercised are removed. This removes another 8% of the packages per application on average, and 65% of the packages in the case of Firefox, one of our larger benchmarks on which SVF times out. Unlike existing approaches, the availability of usage scenarios is an optimization rather than a requirement. In the absence of common usage scenarios, PAC-JAM can debloat all the packages and load on demand (based on a user-configurable policy) those packages that are needed during the application use. PACJAM achieves this by using shadow packages in the place of debloated packages. Shadow packages have the same interface structure as the original but only contain a small piece of code that performs management tasks. When a user requires a certain package that was not initially provided, the shadow package handles the request based on a flexible system configuration, which may either permit various modes of on-demand installation or discard the request.

Shadow packages offer PacJam flexibility in the choice of static analyses and usage scenarios. For instance, a fast but conservative static analysis that preserves unnecessary packages can be supplemented by usage scenarios to remove them. Similarly, PacJam permits aggressive static analyses that may remove necessary packages. Indeed, SVF offers a broad range of static analyses with different costs, scalability, precision, and soundness issues. PacJam can effectively leverage different analyses in SVF based on application characteristics.

Furthermore, shadow packages allow PacJam to automate the secure dependency lifecycle: Whenever a new vulnerability is reported, PacJam efficiently replaces the offending package with its shadow version, and restores it later once the patch is available. By doing so, PacJam can rapidly handle newly discovered security issues that usually require substantial delays for patches (e.g., 1.5 months on average, according to a recent study [10]).

Finally, unlike existing approaches, PacJam does not require custom runtime support. It relies on the existing linker and loader. PacJam thus provides all the desired features of an effective and practical debloating technique that also supports security response. The PacJam framework is open-sourced and the benchmarks are publicly available to foster reproducibility and further advances in the field 6 . In summary, this paper makes the following contributions:

- We propose a package-oriented debloating framework, PAcJAM, which provides adaptive and security-aware package management. PAcJAM also provides a configurable fallback mechanism via post-deployment policies.
- We introduce shadow packages that allow us to automate the secure dependency lifecycle. They also afford PACJAM flexibility in

showing that most applications bear unnecessary dependencies⁵. This enables PACJAM to be usable even in the absence of test cases.

 $^{^2} https://developers.google.com/web/fundamentals/performance/optimizing-javascript/tree-shaking.\\$

³https://zd.net/33Ie3z3

⁴https://trac.videolan.org/vlc/ticket/22474

 $^{^5} https://ubuntu.com/blog/we-reduced-our-docker-images-by-60-with-no-install-recommends$

 $^{^6\}mathrm{Code:}$ https://github.com/ppashakhanloo/pacjam, Docker Image: https://rb.gy/nzcuc9, Data: https://rb.gy/0ffzjp

Table 1: Comparison of PAcJAM to other debloating techniques. For each of the features, we indicate whether the technique fully supports (✓), partially supports (○), or does not support (✗) the feature. (*)Testcases are optional but greatly help in increasing debloating effectiveness.

System	Granularity	Configurable Fallback Mechanism	Complete Testcases Not Needed	No In-process Runtime Support	Supports Security Response	
BINTRIMMER [23]	Basic Blocks	Х	✓	✓	Х	
BlankIt [17]	Function groups	0	✓	X	X	
CHISEL [9]	Instructions	×	×	✓	X	
Оссам [16]	Basic Blocks	×	X	✓	X	
PIECE-WISE [21]	Function groups	×	✓	X	X	
Razor [19]	Basic Blocks	×	X	✓	×	
РасЈам	Packages	✓	✓*	✓	✓	

the choice of static analyses and usage scenarios for determining the reachable packages.

- We evaluate PACJAM on ten popular and diverse Debian applications available through apt public repository, including Chrome and Firefox, comprising 575K-39M SLOC over 19–479 packages. Our evaluation shows that, on average, we can debloat 66% of the packages per application, which reduces the attack surface by removing 46% of CVEs and 69% of gadgets.
- We design and implement autorespond, a monitoring tool that automatically identifies packages containing newly discovered vulnerabilities and allows to disable their execution until a patch becomes available. Our evaluation shows that the approach taken by autorespond is effective at mitigating vulnerabilities with minimal impact on application functionality.

2 ILLUSTRATIVE OVERVIEW

The overall architecture of PacJam is depicted in Figure 1. It takes as input the metadata (all dependent packages) of the application to be debloated. Initially, PacJam determines a set of required packages for the application based on a reachability analyzer. PacJam installs only the required packages and uses dummy shadow packages for all other dependent packages. These shadow packages do not provide any functionality but maintain the *application binary interface* (ABI) to satisfy system load-time requirements. Every shadow package contains a simple stub that enables PacJam to handle executions that require the corresponding package.

Shadow packages play two key roles: fallback mechanism and security response. If the execution of an application flows into a shadow package, then depending on a configurable policy, PacJam seamlessly installs either the corresponding original package or a safer sanitized [25] version which uses runtime monitoring to enhance security. Also, a package containing an unpatched vulnerability can be rapidly disabled on demand, i.e., replaced with a dummy shadow package, and can only be enabled once the patch for the corresponding vulnerability is available. We also provide autorespond, a tool that automatically identifies newly discovered but unpatched vulnerabilities and corresponding packages. The information, in conjunction with PacJam, provides a secure dependency lifecycle.

We next elucidate each component of PAcJAM using vlc media player⁷ as our running example.

2.1 Dependency Graph

PACJAM maintains the information of all dependencies between packages (1) in Figure 1). Direct dependencies of each package are available from the specified application metadata. From this information, PACJAM computes all indirect dependencies.

In our example, vlc 3.0.2 for Debian has 479 dependent packages overall, reachable from its 10 direct dependencies by apt. Among them, 324 packages are identified as reachable from vlc by SVF, a sophisticated static analyzer. By doing so, PACJAM also reduces the attack surface of vlc by eliminating 122 of the known CVEs.

2.2 Usage Scenario Database

PACJAM captures application features by observing which dependent packages the application uses under each usage scenario (2) in Figure 1). We construct a *usage scenario database* for each application from the following sources: (a) common use cases, (b) questions from Stack-Overflow, (c) application tutorials, and (d) developer-provided test suite. In the case of v1c, we collected 299 media files in an attempt to include as many supported media formats we could identify. Among the 155 dependent packages with shared libraries identified by the static analyzer, only 134 dependent packages with shared libraries are exercised to play all the collected media files. These numbers confirm prior study⁸ that applications installed by existing package managers such as apt install more packages than required. We further analyze the reasons for it in Section 4.

The collected usage scenarios are used to eliminate dynamically unreachable packages. Suppose the user wants to install vlc. Pac-Jam installs only 134 packages and uses shadow packages for all the other dynamically unreachable packages. By doing so, PacJam can further prevent all potential vulnerabilities in those packages, such as another 42 of the known CVEs in the case of vlc.

As we show in Section 4, for most users, the default installation provided by PAcJAM works without requiring the execution of any shadow packages. However, cases where an input requires a shadow package execution are handled using our *shadow package database*, as explained next.

2.3 Shadow Package Database

For each package, PACJAM generates the shadow and sanitized versions along with the original version (4) in Figure 1). The shadow package is a stripped-down version and does not provide original

⁷https://www.videolan.org/vlc/index.html

 $^{^8}$ https://ubuntu.com/blog/we-reduced-our-docker-images-by-60-with-no-install-recommends

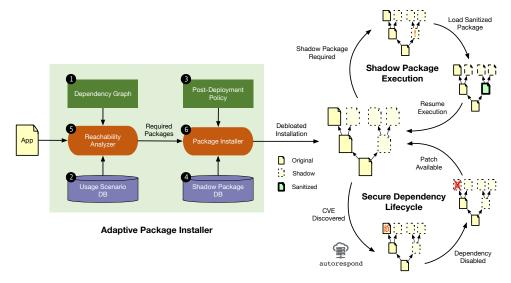


Figure 1: Overview of the PACJAM Framework.

application functionalities. Also, it contains a stub that allows seamless execution of the application in cases where the code in the corresponding original package is required.

PAcJAM installs shadow packages for all dependencies of an application except for the required packages (Section 2.2). Thus, in the beginning, the application loads original versions of required packages, and shadow versions for the other packages. In consequence, the application has significantly reduced attack surface at runtime and does not load more packages under usual usage scenarios. In the vlc example, the system initially installs 134 packages to support all the usage scenarios. For the remaining 187 packages, it instead installs the shadow version of the library.

Finally, it allows automating the secure dependency lifecycle. For instance, suppose vlc had been installed with full support for all usage scenarios. Whenever a new vulnerability is reported, the package installer simply substitutes some dependent packages with their shadow versions, effectively preventing an attack. The corresponding packages can be re-enabled once the patched versions are available.

2.4 Post-Deployment Policy

If an input requires the execution of a shadow package, our stub in the shadow package loads the sanitized version of the package and propagates execution to it (3) in Figure 1). The sanitized version has the same functionalities as the original version but is instrumented with a runtime monitoring mechanism [25]. It thereby enhances security at the expense of runtime overhead. For example, if the sanitized version of libebml is used instead of the original libebml, the average runtime overhead over all the test cases is less than 200ms, and over the test cases specifically using this package is less than 1s. This default behavior of installing sanitized packages can be changed by using various post-deployment policies (Section 3.2).

Suppose a new vulnerability such as CVE-2019-13615⁹ is discovered and autorespond identifies that the corresponding vulnerable

package is libebml. In this case, autorespond informs our package installer about libebml, which will be disabled by replacing it with the corresponding shadow version and setting a flag in the shadow package database. If a user plays a (potential exploit) .mkv file, the shadow package forces the program execution to safely stop at the beginning of the shadow package (i.e., the first invoked function in libebml), or passes the execution to its sanitized package, depending on the policy.

3 DESIGN AND IMPLEMENTATION

In this section, we explain the design of various components of the PACJAM framework.

3.1 Reachability Analyzer

The reachability analyzer's goal is to determine the set of packages required by common usages of the given application (**5** in Figure 1). Using static and dynamic reachability, we compute the transitive closure of all the packages that the application depends on.

Static Reachability Analysis. We construct a static analysis for reachability using SVF [28], a tool for interprocedural value-flow analysis of C and C++ programs. Our analysis constructs a function call-graph and then traverses it starting from the application's main function to find all the reachable functions.

We address two challenges with static reachability. First, in order to create a complete call-graph, our analysis must handle function pointers and externally-defined code, i.e., code in shared libraries. To resolve function pointer targets, for smaller programs, e.g., wget, we use Andersen's pointer analysis and for larger programs, e.g., firefox, we use less precise but more scalable type-based analysis. To handle shared libraries, we generate LLVM bitcode for all of an application's dependent shared libraries and link it with the application, effectively simulating static linking which gives SVF a whole-program view. Secondly, we use dynamic tracing, as explained below, to capture flows into shared libraries that are explicitly loaded using runtime code-loading mechanisms [3].

⁹https://cve.mitre.org/cgi-bin/cvename.cgi?name=CVE-2019-13615

Dynamic Reachability Tracing. As we show in Section 4.1, for most of the applications, we can easily find common usage scenarios. Our implementation traces packages reached at runtime for each test case by tracing actual program execution flow into shared libraries. To capture this dynamic package usage, we instantiate our shadow packages with a special tracing post-deployment policy. Under this policy, invocations to a shadow library are trapped, recorded, and then forwarded to the respective real library so that the application can continue execution. As a result, our system is able to effectively monitor all program flows at runtime to gather a complete picture of application functionality usage.

Unlike most of the existing debloating techniques [9, 16, 19], computing required artifacts is *not a strict requirement for PAcJAM but rather an optimization* because of our configurable PD policies. If more accurate static analysis results or usage scenarios are provided, the runtime overhead for the fallback mechanism can decrease.

3.2 Package Installation

PAcJAM installs the packages that are determined as reachable by the reachability analyzer, and based on the post-deployment policy (**6** in Figure 1). For each of the remaining dependencies, PAcJAM places a *shadow package* onto the system.

Shadow Packages. The goal of using shadow packages is to remove unwanted functionality but maintain the ABI between a package and its dependencies. Binaries linked against shared libraries reserve address space for references in shared libraries that the loader resolves at runtime. On POSIX-like systems, when an executable boots, the loader pulls all of its dependencies into process memory space for reference resolution and code execution. As such, any dependency debloating system must either rewrite an application to change its ABI by removing all references to shared removed dependencies, or provide some mechanism to satisfy the ABI without keeping the original libraries on the system. The former results in a smaller binary whose executions cannot flow into removed libraries. However, this process is rigid, and does not seamlessly allow for post-deployment adjustments; namely, adding and removing dependencies to adjust to changes in the security profiles of each package requires additional rewriting. PACJAM instead creates gutless ABI-compatible mock libraries, which we term shadow libraries that belong in part to larger shadow packages.

We create the shadow package from any given original package by removing all code inside each function body and replacing it with hooks to our secure runtime framework. The hooks in the shadow packages interact with the package installer to implement various post-deployment policies, as explained below. These shadow packages will be stored in our package database for our package installer to use when processing installation requests.

Shadow libraries built in this manner integrate cleanly into standard POSIX build environment; we do not require modifications to the linker and loader to build applications. This allows a user to drop any POSIX application into our framework. Furthermore, we address post-deployment executions into debloated packages with a series of user-specified *post-deployment policies* that trap and safely handle runtime faults, i.e., executing debloated packages.

Post-Deployment Policies (PD Policies). Shadow libraries allow customizing installations through the use of PD policies that trap

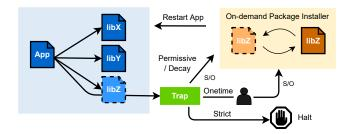


Figure 2: Post-Deployment Policies and Shadow Package. S/O stands for sanitized or original package.

executions into removed functionality, called fault, and respond based on one of the following modes:

- Strict mode: Faults are treated as undesired behavior, meant to
 force an application to be used as defined by the usage scenarios.
 Shadow packages are configured to force the program execution to stop; therefore, any security vulnerabilities in uninstalled
 packages are prevented.
- Onetime mode: Faults are treated as requests for additional
 onetime application functionality. In this mode, PAcJam traps
 faults in shadow packages and prompts the user to allow the
 installation of the corresponding application package. If the user
 allows, then the package will be installed, and the application
 will be restarted. After the application exits, the package will be
 replaced with the shadow package. The user will be prompted
 every time the application requires a shadow package.
- **Decay mode**: In this mode, faults are also treated as requests for additional application functionality. PAcJAM traps faults into shadow packages and issues a request to the runtime environment installer to install the original library (without prompting the user). PAcJAM reboots the application once the original library has been installed. Furthermore, every package installed through shadow packages is monitored such that if the package is not used in the last *N* invocations of the application, it will be replaced with the corresponding shadow package.
- Permissive mode: This mode is similar to Decay mode. However, there is no decay and no on-demand installed packages will be reverted to shadow packages.

Furthermore, all the above modes can be configured such that the additional packages can be either the unmodified original package (*O*) or a *sanitized* version (*S*) with additional runtime checks (which we use as the default choice).

For each of our deployment policies, program executions that flow into removed libraries instead flow into our isolated post-deployment hooks which safely trap program execution and exit. We elucidate this process in Figure 2. The modes that trigger the installation of shadow packages can be configured to install either the original (O) or sanitized (S) version of the package; however, each fault may only install a library present in the original dependencies, and thus does not introduce additional security issues.

3.3 Secure Dependency Lifecycle

PAcJAM can realize continuous secure dependency lifecycle by integrating with existing vulnerability databases or discovering systems such as the CVE database, GitHub security alerts¹⁰, or OSS-Fuzz¹¹. While the initial debloating improves security by preventing 0-day attacks in removed packages, new vulnerabilities in previously "safe" packages could continue to be discovered. In this case, systems that "protect then deploy" are unable to respond promptly to newly discovered vulnerabilities [10]. These n-day attacks—where a known vulnerability and patch exists for a package but developers have not yet responded and applied a fix—require system administrators and/or developers to immediately respond, or disable the application until the patch is applied.

PacJam bridges the gap between continuing to provide an application service with a known vulnerability and disabling the application until such a vulnerability is fixed. Since PacJam does not require any modifications to an application, users can *post-deploy disable* a vulnerable package by removing it from the system and replacing it with the corresponding shadow package. Instead of completely disabling the application, we simply remove a dependency, and a subset of its functionality as a result. As discussed earlier, PacJam traps executions into this disabled package and safely exits the application. When the vulnerable package is patched, users simply re-enable this functionality by installing the patched package and removing the shadow package from the system.

Since maintaining security post-deployment is a continuous process, we provide a suite of automation tools called autorespond, that maintains a *secure dependency environment*. It can continuously scan for open vulnerabilities in installed packages and automatically replace them with shadow packages until a patch is available.

We illustrate how autorespond works in Figure 3. autorepond implements three batch-running processes, respond, scan, and install, that maintain up-to-date vulnerability information about packages installed on the system and respond to open threats—we anticipate that Linux system administrators will use this software daily to address packages vulnerable to n-day attacks. In essence, autorespond automates the secure dependency lifecycle (see Section 3.3) on Linux-like systems.

Vulnerability Collection. To collect package-level vulnerability information, respond subscribes to notification systems such as GitHub security alerts, which sends push notifications about the packages that contain newly found vulnerabilities. We also provide a crawler for CVE databases. The crawler parses CVE entries' descriptions to identify the vulnerable packages. The CVE entries are associated with source packages, from which often multiple binary packages are built. We only consider binary packages containing C shared libraries, which we refer to as Visible Dependencies.

Through this process, respond maintains an up-to-date vulner-ability database at package-level granularity, a key component of package-oriented debloating.

Package Analysis. scan collects information from three key sources, namely, PacJam-installed packages, apt package manager, and the vulnerable package database, to determine which packages to remove from and add to the system. Since PacJam-built packages are opaque to system administrators and apt, the package installer tracks the set of original and shadow packages on the system and keeps it in a PacJam package database.

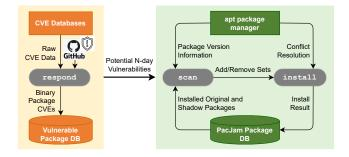


Figure 3: PACJAM autorespond.

PAcJAM relies on the apt package manager for installed package version information which is useful for aligning packages on the system with information from the vulnerable package database. Using these two sources of information, scan builds two package sets: a remove set, for original packages installed on the system that have open vulnerabilities, and an add set, for shadow packages that have since received patches addressing their CVEs.

Installation. install processes the remove and add sets from scan: original packages in the remove set are replaced by shadow packages, and shadow packages in the add set are replaced by original packages. At first glance, this process might seem straightforward; however, patched packages are likely new versions of previous packages and may be in conflict with the system. In these cases, PacJam forwards installation requests to apt for conflict resolution, and then manually issues the installations of shadow packages from its own package database.

4 EVALUATION

In order to assess the effectiveness of PACJAM as a security-oriented debloating technique, we aim to evaluate each component of the framework as follows:

- RQ1. Effectiveness of Static Reachability: How effective is PACJAM at debloating real-world applications in the absence of test cases?
- RQ2. Effectiveness of Dynamic Reachability: How effective is PACJAM at debloating real-world applications when their common usage scenarios are available?
- RQ3. Effectiveness of Fallback Mechanism: How effective is PAcJAM's fallback mechanism in handling cases that are missed by the static and dynamic reachability analyses?
- RQ4. Effectiveness of autorespond: How effective is PAcJAM at providing rapid security response to unpatched vulnerabilities?

4.1 Evaluation Methodology

Benchmark Suite. We evaluate PacJam on 10 widely-used Linux applications shown in Table 2. They were selected from two domains: (1) Linux command-line tools, e.g., wget, that usually have a small number of features by following the standard Linux development philosophy "do one thing well"; and (2) popular graphical user applications, e.g., firefox, that are widely used by both casual and expert users. These applications have bountiful feature sets with a large number of dependent packages, and thereby have ample room for security improvements through package-oriented

 $^{^{10}} https://docs.github.com/en/github/managing-security-vulnerabilities \\$

¹¹https://google.github.io/oss-fuzz

Table 2: Benchmark Statistics. KLOC reports the number of lines of source code for each application and its dependencies. Direct Deps is the number of direct dependencies, and All Deps is the total number including direct and transitive dependencies installed by apt. Visible Deps are packages that PACJAM can disable, i.e., packages with shared libraries (see Section 3.3).

Benchmark (Debian)	KLOC	Direct Deps	All Deps (A)	Visible Deps (V)	V/A	Test Cases	Description
bc-1.07.1	903	4	19	14	73.7%	257	GNU arbitrary precision calculator
gawk-4.2.1	1,252	5	20	15	75.0%	329	Pattern scanner and processor
wget-1.20.1	4,589	9	65	39	60.0%	461	Retrieving files from the web
curl-7.64.0	5,794	3	77	50	65.0%	661	Tool for transferring data
git-2.20.1	575	13	92	56	60.9%	740	Revision control system
xpdf-3.04	11,600	13	141	92	65.2%	100	Portable PDF reader
firefox-68.2	25,819	35	260	187	72.0%	500	Web browser
chromium-57	38,998	39	298	152	51.0%	500	Web browser
gimp-2.10.8	26,653	50	376	250	66.5%	121	Advanced image manipulation tool
vlc-3.0.2	24,935	10	479	321	67.0%	299	Multimedia player and streamer

debloating. All the experiments, except when compared with Piece-Wise, are conducted on a Debian system with package dependency information provided by the apt package manager.

Usage Scenarios. Table 2 shows the total number of test cases for each benchmark. To reflect various use cases, we selected these test cases from multiple sources such as Online tutorials, StackOverflow, and, CommandlineFu. For browsers, we collected the top 500 websites from Alexa¹², which we show to be adequate in Section 4.3. For other applications, we perform a comprehensive search of various online sources to collect relevant use cases. We provide more details on our use case collection methodology in Appendix A.1.

Vulnerability Data. Our package vulnerability database contains information about each package's known vulnerabilities, i.e., CVEs, that are collected from CVE databases.

Attack Surface. We consider the attack surface of an application to be the number of CVEs and code reuse gadgets in its dependent packages. We use the vulnerability data (Section ??) to obtain information regarding CVEs. We use GadgetSetAnalyzer¹³ to determine the code reuse gadgets.¹⁴

4.2 Effectiveness of Static Reachability

We measure the effectiveness of PacJam at removing statically unreachable packages in terms of the number of removed dependencies, CVEs, and gadgets. We then compare packages debloated by PacJam with packages debloated by the state-of-the-art debloating technique, Piece-Wise [21].

We report the results of our static reachability analysis in Table 3. All applications contain a significant number of statically unreachable packages. On average, PAcJAM removes 58% of packages across all of the applications. This number is significantly less than the number of actually installed packages by the baseline. For instance, in git, only 29 out of the 56 visible packages are even *potentially* reachable. Interestingly, most of these statically unreachable packages are part of an application's indirect dependencies, i.e., packages that developers must include to use one of its direct dependencies. For example, all of the 27 statically unreachable git packages are

indirect dependencies. The results suggest that most indirect dependencies are in fact software bloat. For example, git directly depends on libcurl3-gnutls—a rich client-side transfer library—which in turn depends on librtmp1—a high-quality media streaming protocol. Even though git requires libcurl3-gnutls for SSL connection, it does not use the streaming protocol provided by librtmp1. While one might blame a developer for the vulnerabilities and code bloat within their application, these results suggest that much of that responsibility lies beyond the developer's direct control.

Even long-maintained small utilities are not immune to dependency bloat. For instance, bc—a streamlined Linux command-line tool with 29 years of development—contains 10 statically unreachable dependencies, one of which is libncurses6, a direct dependency. Curiously, we suspected this might be a bug and reported it to the bc maintenance team, who confirmed that it was indeed unnecessary to provide bc's functionality and exists as part of an outdated automated build setup, rather than any usage in bc itself.

Next, we compare PacJam against the state-of-the-art baseline, Piece-Wise [21]. We compile all the dependencies of the packages with the Piece-Wise compiler in the default mode and measure the number of removed unique¹⁵ gadgets and break them down into ROP, JOP, and COP. At the time of writing this paper, the working version of Piece-Wise was only available on Ubuntu. So, unlike other experiments in this section that are conducted on a Debian machine, we deploy PacJam on an Ubuntu machine with compatible versions of the benchmark applications so that we can compare the same set of application dependencies. Furthermore, to ensure the correct deployment and measurement of Piece-Wise, we verify that the function reduction percentage reported for curl in Table 4 is similar to that reported in Table 5 in [21].

We observe that, in the absence of test cases, for the Ubuntu version of the applications (Table 4, column 1), PacJam reduces 61% of gadgets, which is 5% less than that of Piece-Wise. Although Piece-Wise is effective at debloating functions, the finer-grained unit of debloating results in more runtime overhead. We discuss the overhead more in Section 4.6.

In summary, PacJam removes an average of 58% of Debian application dependencies, 40% of application bugs, and 66% of gadgets by removing statically unreachable packages. It also eliminates 61% of the gadgets for Ubuntu applications. Although PacJam removes

¹² https://www.alexa.com

 $^{^{13}} https://github.com/michaelbrownuc/GadgetSetAnalyzer \\$

¹⁴As shown by recent work [4], GadgetSetAnalyzer provides a more accurate measure of the number of gadgets compared to commonly used tools such as ROPGadget.

¹⁵See AppendixA.3.

Table 3: Static package-level debloating and attack surface reduction by PACJAM. The "Present in apt installation" column shows statistics of the visible installed packages and existing number of CVEs and gadgets for each application by apt. The other column reports the amount of reduction by PACJAM for statically unreachable packages. t/o indicates SVF timeout.

Benchmark	Prese	nt in apt ins	stallation	Reduced by PACJAM (Static)						
(Debian)	Deps (V)	CVEs (C)	Gadgets (G)	Deps (% of V)	Indirect Deps	CVEs (% of C)	Gadgets (% of G)			
bc-1.07.1	14	30	21,522	10 (71%)	9	13 (43%)	12,863 (60%)			
gawk-4.2.1	15	29	26,520	12 (80%)	10	16 (55%)	22,388 (84%)			
wget-1.20.1	39	50	143,355	22 (56%)	22	26 (52%)	104,978 (73%)			
curl-7.64.0	50	68	168,433	23 (46%)	23	22 (32%)	69,024 (41%)			
git-2.20.1	56	75	164,823	27 (48%)	27	25 (34%)	122,830 (75%)			
xpdf-3.04	92	154	263,879	53 (58%)	53	51 (31%)	196,095 (74%)			
firefox-68.2	187	182	717,451	t/o	t/o	t/o	t/o			
chromium-57	152	513	338,005	75 (49%)	75	121 (46%)	181,334 (54%)			
gimp-2.10.8	250	289	901,662	155 (62%)	149	85 (33%)	696,648 (77%)			
vlc-3.0.2	321	374	1,361,996	155 (48%)	150	122 (33%)	699,309 (50%)			
Average				58%		40%	66%			

fewer gadgets statically compared to Piece-Wise, it imposes less runtime overhead. Unlike other debloating tools that solely rely on static analysis, PACJAM is not susceptible to soundness issues with SVF, as any packages that are misclassified as unreachable can still be loaded through PD policies, evaluated in Section 4.4.

4.3 Effectiveness of Dynamic Reachability

For each application, PacJam can debloat it further by removing dynamically unreachable packages for a given set of use cases. We measure how many more CVEs and gadgets can be removed via dynamic reachability *after* statically unreachable packages are trimmed. We also empirically show the adequacy of the test cases we collected for this experiment.

First, we execute all the collected test cases as described in Section 4.1 using dynamic tracing to determine which packages are dynamically executed. Then, we deploy PACJAM in strict mode and an initial installation with the union of all the dynamically reached packages. We report the results of our experiment in Table 4. Even with a large number of statically unreachable packages, applications still contain dynamically unreachable packages and benefit from their removal. The average number of dynamically unreachable packages across all benchmark Debian applications is 66%, which is an additional 8% compared to statically unreachable packages as demonstrated in Table 3. For example, in git, of the 29 potentially reachable packages, PACJAM discovers that another 4 are dynamically unreachable. In contrast to statically unreachable packages, these packages implement features that some users may need, but may be removed for most users without adversely affecting the functionality. For instance, two of git's dynamically unreachable packages, libgssapi-krb5-2 and libkrb5support0, provide Kerberos authentication support, a network authentication protocol that most git users do not need.

PacJam reduces the attack surface further than static debloating, resulting in an overall reduction of 46% of total application bugs and 69% of gadgets. On closer inspection of the CVEs, we further notice that 30% of these are of high severity (i.e., high CVSS). This positively qualifies our result and shows that PacJam is effective at reducing the attack surface of applications.

Adequacy of Collected test suites. To evaluate this, we tested collected test suites in two different ways: (1) on unseen inputs generated by AFL, a state-of-the-art fuzzer, and (2) on unseen inputs provided by

real users through a user-study for a PAcJAM-debloated application,

Again, we deploy the applications in the strict mode. Hence, any execution that requires trimmed packages leads to the termination of the application. Since we are claiming that the test cases are diverse enough and cover the majority of the functionalities, we want to ensure we do not encounter such terminations. For commandline applications, we run AFL on PAcJAM-debloated applications with our set of test cases as the seed inputs. The fuzzer does not find any failure-inducing inputs in these applications after 24 hours. We also deploy a PAcJAM-debloated firefox based on our test cases consisting of the top 500 Alexa websites, and ask 8 users to use the application as they would normally use a web browser. We do not impose any requirements or restrictions on how they can use the application. We observe that no runtime failures occur since all the dependencies that are required for these users' typical uses are covered, even though they report performing a variety of tasks not exercised in the training set: browsing password-protected websites, playing live radio / TV / online games, downloading files, training and running deep neural net models in the browser (Keras.js), changing preferences, and many more. Moreover, they do not report any unexpected behavior in this version of firefox.

These two experiments show that our test cases are well-balanced and extensively exercise each application's features so that PacJam does not simply harden the application by installing too few dependencies. Note that, unlike some of the existing techniques [9, 19], PacJam does not require use cases. A user may even start with an empty installation and install the dependencies on-demand. Nonetheless, PacJam can take advantage of any anticipated use cases to reduce the number of on-demand installations by starting with a reasonable minimal installation.

Finally, we discuss how PacJam compares to Razor [19], a post-deployment tool that aims at debloating binaries guided by users' test cases. Unfortunately, Razor does not support shared libraries, so it does not apply directly to the complete set of application dependencies. One workaround is to statically build the application with all the dependencies before running Razor on it. However, it is not a desirable solution for real-world deployment. The most important advantage of shared libraries is having only one copy of the library loaded in memory even if more processes depend on it. For static libraries, every process has its own copy of the code, which leads to significant memory bloat. We further tried

Benchmark (Ubuntu)	Reduced by PACJAM (Static)				Reduced by PACJAM (Dynamic)			Piece-Wise				
	Uniq	ROP	JOP	COP	Uniq	ROP	JOP	COP	Uniq	ROP	JOP	COP
bc-1.06.95	63.4%	69.3%	46.1%	28.1%	76.6%	80.1%	78.2%	74.8%	75.0%	73.7%	77.8%	77.4%
gawk-4.1.3	36.1%	38.8%	28.0%	16.0%	48.9%	58.6%	53.6%	41.5%	42.6%	41.4%	47.4%	43.1%
wget-1.17.1	44.5%	50.0%	28.0%	16.1%	59.8%	60.0%	55.1%	53.7%	56.0%	56.4%	54.8%	56.0%
curl-7.47.0	44.6%	51.3%	26.0%	11.0%	61.5%	58.8%	57.2%	48.8%	55.7%	57.2%	51.6%	49.0%
git-2.7.4	78.4%	87.1%	55.0%	35.3%	71.5%	79.8%	55.4%	35.4%	-*	-	-	-
xpdf-3.04	68.5%	75.5%	50.6%	39.0%	76.5%	79.1%	70.9%	72.0%	74.8%	76.0%	72.2%	71.2%
firefox-84.0.2	79.6%	83.3%	67.0%	58.3%	79.9%	83.7%	64.1%	48.7%	-*	-	-	-
chromium-87.0	57.6%	64.5%	33.5%	23.6%	76.8%	75.5%	63.8%	67.7%	73.1%	75.8%	63.0%	62.3%
gimp-2.8.16	71.0%	75.2%	55.7%	46.2%	78.1%	80.5%	77.2%	76.9%	79.5%	80.2%	76.2%	76.5%
vlc-2.2.2	72.4%	79.0%	52.3%	40.4%	76.9%	79.4%	71.3%	71.4%	75.0%	74.7%	76.2%	75.0%
Average	61%	67%	44%	31%	71%	74%	65%	59%	66%	67%	65%	64%

Table 4: Comparing the attack surface reduction by PACJAM in static and dynamic modes with Piece-Wise.

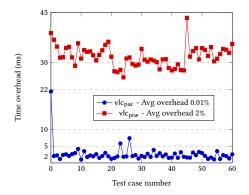


Figure 4: Time overhead in milli-seconds of debloated vlc by PacJam (vlc_{pac}) and Piece-Wise (vlc_{piw}) when compared with original vlc for various test cases.

to debloat the dynamically-linked binaries of the applications in our benchmark. Unfortunately, the debloated binaries had several segmentation faults and we could not evaluate them.

In summary, PacJam effectively debloates dynamically unreachable packages which we demonstrate with an adequately diverse set of use cases. While both Razor and PacJam are capable of dynamic debloating, PacJam is also designed to work not only with the directly dependent shared libraries, but also the indirect ones.

4.4 Effectiveness of Fallback Mechanism

Due to incompleteness, static and dynamic unreachability analyses may fail to predict that some packages are required. Therefore, a fallback mechanism is required to deal with these cases. PAcJAM implements a fallback mechanism by introducing PD policies, as described in Section 3.2. These policies allow the user to decide the behavior of the application in face of a runtime fault. We measure the performance overhead of *permissive* and compare it with the runtime overhead that Piece-Wise incurs. Then, we compare PAcJAM with the only state-of-the-art debloating approach that implements a fallback mechanism, BlankIt [17].

First, we deploy v1c without any dynamic or static information, i.e., we consider all the dependent packages unused and trim all of them by replacing them with shadow packages. We choose v1c because it is the largest application in our benchmark. Then, we execute the trimmed v1c (v1cpac) with the complete set of use cases,

and the *permissive* PD policy, i.e., any required package will be loaded on-demand during execution. Figure 4 demonstrates the performance overhead encountered by vlc_{pac} compared to the original untrimmed application when executed with various test cases. vlc_{pac} encounters around two milliseconds delay on each test case. This delay constitutes only 0.01% of the running time on average over all our test cases of vlc.

In general, for each test case, the delay encountered by vlc_{pac} is proportional to the number of debloated packages required to execute the test case. This can be observed by a few spikes on the vlc_{pac} line, which indicates that the corresponding test case required a debloated package to be loaded. It is interesting to see that the first test case itself loads most of the required packages. Once vlc_{pac} reaches a stable state, i.e., all the necessary packages are loaded, we encounter only a small delay that is due to the initialization of the data structures required by PD policies. This shows an interesting use-case of self-customization: Using a *permissive* PD policy, a user can customize an application according to her needs. Once satisfied, the deployment policy can be changed to *strict* mode that only incurs an insignificant overhead.

To demonstrate that such overhead is still less than the overhead imposed by Piece-Wise, we run the same set of test cases with a version of vlc that is trimmed by Piece-Wise (vlcpiw) and measure the overhead as shown in Figure 4. We see that vlcpiw has a relatively larger overhead of roughly 32 milliseconds in every invocation of the application. This overhead constitutes 2% of the running time on average over all the test cases. This overhead is due to the need to walk through the dependency graph even if the corresponding library is not used during runtime. In other words, Piece-Wise fails to keep many of the dynamically unused functions out of memory. Besides, Piece-Wise is susceptible to soundness issues in SVF since it does not provide any fallback mechanisms. For instance, a bug like issue 70^{16} in SVF could result in crashes in the corresponding trimmed application as reachable code could be potentially trimmed because of the bug. Furthermore, using a PD policy for functionlevel debloating has a significant performance penalty.

Next, we briefly discuss a state-of-the-art debloating technique, BlankIt, that implements a fallback mechanism. Unfortunately, at the time of writing this paper, BlankIt was not compatible with our benchmark applications. Nevertheless, we discuss the sources of overhead in it and argue that PACJAM incurs lower overhead.

 $^{^{16}} https://github.com/SVF-tools/SVF/issues/70$

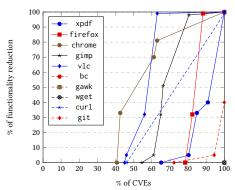


Figure 5: CDF of functionality reduction for various applications because of disabling vulnerable packages for high and critical severity CVEs by autorespond.

In BlankIt, once a runtime failure occurs, it enters an audit mode that checks for memory safety. This mode is implemented via Memcheck's SGCheck extension. This extension reads all of the type and variable information in the executable and shared dependencies. Then, the stack and global array overrun checks are done while compressing the in-memory representation of DWARF data to make these memory-intensive operations feasible. These operations require several range checks per memory access. These are all computationally expensive operations that might incur an overhead of up to 20x [17]. According to SGCheck's manual, for a real-world application, such as OpenOffice, it can take up to one minute to perform the check. Besides, BlankIt uses Pin [14] to dynamically instrument call sites which is an additional runtime overhead of up to 1.7x [17]. In contrast, PACJAM only incurs an insignificant overhead to load the data structures that are required for PD policies; and 2-5x overhead of AddressSanitizer if the user prefers the sanitized package instead of the unsanitized one.

In summary, our results show that PacJam-debloated applications are robust even in the absence or failure of static and dynamic information. This also implies that PacJam has a reasonable choice of the debloating unit, i.e., package-level, that enables us to provide an effective and practical fallback mechanism.

4.5 Effectiveness of autorespond

In this section, we evaluate the effectiveness of autorespond to rapidly respond to unpatched vulnerabilities. As explained in Section 3.3, autorespond handles unpatched vulnerabilities by disabling the packages that contain them. However, disabling the required packages affects the application's usability. To evaluate this, we measure the reduction in functionality when packages containing vulnerabilities are disabled.

We gather all the *high and critical severity* CVEs along with the corresponding package information. For each of these packages, we instruct PacJam to replace the package with our shadow package, and measure the number of scenarios that terminate the execution after flowing into a shadow package. Note that here we are inspecting a case where terminating the execution without flowing into the vulnerable package is in fact the expected behavior. We repeat this process for each CVE of each application.

Figure 5 shows the CDF of the percentage of use scenarios affected against the percentage of CVEs for each application. The

graph shows that for a given (x, y) coordinate on an application line, disabling packages for x% of CVEs affects y% or less of the application's functionality (i.e., collected use scenarios). For command-line utilities, except for curl and git, none of the CVEs affect the functionality of the corresponding applications. Even in the case of git, 95% of the CVEs affect less than 5% of the functionality. In the case of graphical user applications, at least 40% of the CVEs do not affect the corresponding application's functionality. In the case of firefox, 78% of the CVEs do not affect any of its functionality. Some CVEs affect a fraction of the application's functionality. An example of such vulnerability is CVE-2017-5130 in libxml2 that affects some versions of the chromium browser. However, there are certain CVEs in common libraries, such as CVE-2018-14550 in libpng, where disabling the corresponding packages will affect 100% of the application's functionality. Although the functionality reduction is high, we argue that this would be only for a short duration as vulnerabilities in commonly used libraries are usually fixed quickly because of their impact [13].

These results show that disabling only the affected packages can be an effective automatic response to handling vulnerabilities without reducing much of an application's functionality. Furthermore, unlike other response techniques such as micro-patching or [10], the approach is fully-automated, application-independent, and applicable to all vulnerability categories. Therefore, the approach taken by autorespond is effective at responding to vulnerabilities with minimal impact on application functionality.

4.6 Real-world Case Studies

In this section, we present a real-world deployment of VLC media player (Figure 6). We also provide a similar case study of the most popular web browser¹⁷, chromium, in Appendix A.2. During normal use (i.e., when debloated packages are not needed), VLC (and Chromium) execute similar to the original applications with no additional overhead. We show that using PACJAM will prevent vulnerabilities without any loss of functionality.

VLC. As shown in Table 3, PACJAM debloated vlc by removing 59% of packages, including libebml, which has the CVE-2019-13615, out-of-bounds access vulnerability (see Listing 1 in the Appendix). Consider the case when an attacker tries to exploit CVE by tricking the user into executing a specially crafted .mkv file that requires the libebml package. However, libebml is debloated, but because of our PD policy, i.e., permissive with sanitized packages, we load the sanitized version of libebml and continue execution. The sanitized version of libebml prevents the vulnerability, a memory out-ofbounds write, as all memory accesses in a sanitized package are checked for in-bounds access. This is shown in Figure 6 by (1.a) -(1.e). Thus all attempts to exploit this vulnerability are prevented by vlc_{pac}. Furthermore, all benign files requiring libebml execute correctly ((2.a) - (2-e) in Figure 6) with a small overhead of less than 1s caused by the address sanitization. Nonetheless, this shows that PACJAM, with its PD policies, provides an effective way to prevent security vulnerabilities with minimal performance overhead.

 $^{^{17}} According \ to \ https://gs.statcounter.com/browser-market-share.$

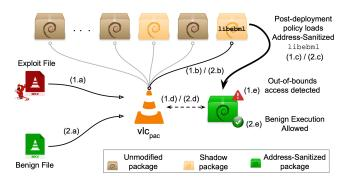


Figure 6: PacJam debloated vlc (vlc_{pac}) prevents execution of the exploit .mkv file for CVE-2019-13615 (1.a-1.e) but allows the benign file (2.a-2.e).

5 DISCUSSION

Despite the effectiveness of PacJam in debloating packages, the security benefits of PacJam and, in general, any software debloating technique is debatable. Following related work, we use attack surface reduction as a metric to evaluate the security benefits of PacJam. However, we *emphasize that these metrics do not imply any security guarantees*.

As shown in Table 4, PacJam debloated various packages and consequently removed various gadgets and vulnerabilities that could occur in those packages. However, no classes of gadgets are removed completely (i.e., 100% reduction). This means no exploitation primitive is prevented, and existing exploits still work and might require changing gadget addresses. Furthermore, even if we remove a gadget class (say COP) completely, the existing gadgets could still be Turing complete. We should find a metric that helps to evaluate the security benefits of debloating techniques qualitatively. Nonetheless, as demonstrated in Section 4.6, PacJam along with its PD policies provides security benefit by preventing exploitation of vulnerabilities in rarely used packages.

Configuring PD policies. The PD policies introduced in section 3 can be global- or application-specific, with the preference given to the latter. In general, we expect global policy to be strict and to have lenient policies only for trusted applications.

These PD policies allow users—by default—to use sanitized versions of rarely needed packages (or libraries). Consequently, we achieve increased security with a performance penalty only for the corresponding rare use cases. For instance, media player applications can have a one-time mode with sanitization, such that the sanitized version of the shadow package will be loaded only once. This also alerts the user when the media player is trying to load a rarely used shadow package while operating on potentially untrusted data, e.g., a media file from an unknown sender.

There can be certain applications where performance is important (e.g., web servers). Such applications can be configured with different non-permissive PD policies (one-time and decay) that allow packages to be installed for a limited time. The permissive mode can be used for critical applications where both performance and robustness (i.e., fewer restarts) are important.

Furthermore, PD policies can vary across machines. For instance, a regularly maintained server can use decay mode as its global PD policy. In an enterprise setting, we anticipate that PD policies will

be configured by trained system administrators and deployed into end-user systems and servers based on their business requirements. This also reduces alarm fatigue for average users.

6 LIMITATIONS AND FUTURE WORK

Despite its effectiveness, PACJAM has several limitations.

Use Scenarios. We surveyed various sources to collect use scenarios as discussed in Section 4.1 in order to ensure the quality of the results reported in Section 4.3. They mainly consist of well-known usages of applications, commands, and files available online. However, we do not claim to capture every functionality that users may exercise in an application. While static debloating is independent of test cases, dynamic debloating, based on use cases of interest, varies the final set of dependencies enabled on the system. In real-world uses of PACJAM for application customization, usage scenarios of individual users can be captured using the provided tracing tool. We did not capture individual users' activities for our evaluation due to privacy concerns. However, as shown in Section 4, users can self-customize their applications by using the permissive PD policy.

Source Code. Our implementation is based on LLVM which requires the source code of packages to create corresponding shadow packages. Consequently, unlike other tools [21, 23], the current version cannot be directly used on binary-only packages. However, with recent binary rewriting techniques such as RetroWrite [7], we expect to successfully port PAcJAM to binary-only packages.

Misconfiguration. PD policies provide flexibility in handling debloated packages, but misconfiguration can render debloating ineffective. For example, the shadow packages will always load the original package when permissive mode is on, therefore no benefit is gained from debloating. However, with safe defaults and documentation, such misconfigurations can be avoided [6].

Static Reachability Analysis. PACJAM uses SVF's static reachability analysis to flag any unreachable packages. Its static debloating is thus constrained by SVF's limits. Some function pointers in applications cannot always be resolved statically. In the case of unresolved function pointers, SVF cannot perform a precise analysis. SVF behaves conservatively in such cases and assumes that any function can be used as the target of the function pointer. This hampers the static debloating performed by PACJAM. Applications that use event-based GUIs are most affected by this limitation.

Shared Dependencies. PACJAM assumes that a package shared by multiple applications is either shadowed across all of them or enabled across them all. This behavior is not ideal when a shared package is not needed in application A but provides core functionality in another application B. To address this challenge, we suggest the following: 1) Using the onetime policy; the package is shadowed until a functionality in B requires it. Once application B is terminated, the package reverts from the sanitized version to the shadow version. This workaround does not address the case where A and B are needed simultaneously in the same environment. 2) Using the permissive mode; if application B is ever used, a sanitized version of the common package replaces the shadow version so both A and B can run simultaneously.

Inflight Unshadowing. As shown in Figure 2, unshadowing a package through a PD policy requires restarting the application, which simplifies the implementation of PD policies. However, such

abrupt application restarts could result in a bad user experience. Users might lose unsaved application data, e.g., an unsaved document in LibreOffice if restarted because of a PD policy. In our future work, we plan to provide an inflight unshadowing mode. In this mode, we save the application state at appropriate points to seamlessly continue execution in the unshadowed package. We will also explore the use of record-and-replay techniques [18] for inflight unshadowing.

7 RELATED WORK

Software debloating. A large body of research has proposed techniques to debloat software in order to decrease size and improve security [1, 2, 8, 9, 11, 12, 17, 19-23, 26, 27]. Most of these techniques debloat at a granularity that is finer than package-level, e.g., statement- or function-level. Debloating at package-level granularity can cause PACJAM to exclude more desired usage scenarios compared to those techniques. Conversely, it enables spot removal of newly discovered vulnerabilities without manual effort or runtime overhead, whereas existing techniques require re-analyzing the original application or incur runtime overhead. Even higher-level approaches to debloating have been proposed, such as configurationoriented debloating [12, 26], which aims to specialize an application based on static configuration constants and directives, and container debloating [22], which reduces the image size of application containers such as those provided by Docker. In contrast, PACJAM targets individual applications in a given configuration, offering benefits complementary to those approaches. Some techniques focus on more specialized debloating tasks such as debloating the Chromium browser [20] whereas PACJAM targets a wide variety of applications.

Package managers. Most of the research literature on package managers focuses on dependency and conflict resolution. Aptpbo [29] addresses the dependency management problem using pseudo-boolean optimization. Opium [30] combines SAT solvers, pseudo-boolean solvers, and ILP solvers to find an optimal set of dependencies. These techniques can find the minimal set of dependencies that a package requires for installation with respect to statically determined dependencies. Instead, our approach aims to install the minimal set of dependent packages that are enough to execute (possibly a subset of) usage scenarios. Also, they are not designed to support a security-aware package installation.

Android Permissions vs. PD policies. Our PD policies are similar to the runtime permissions management in Android, where the user should explicitly grant these permissions to the App at runtime. If granted, the Android framework assigns the permission to the App for a certain time (i.e., decay), after which the App needs to re-request the permission¹⁸. Furthermore, users can revoke permissions previously granted to an App¹⁹.

The permissions can be viewed as analogous to packages, and granting permission means loading an unshadowed package. However, unlike PD policies, Apps must explicitly check and request permissions. The use of binary compatible shadow packages enables us to enforce PD policies without any changes to the program. Moreover, permissions should be granted for each App explicitly. In

contrast, packages are global for the entire system - once a package is unsandboxed (using a PD policy), all programs can use it.

Rapid response to vulnerabilities. Huang et al. propose Talos [10] that provides a security workaround for rapid response. It uses existing error-handling code within an application to prevent vulnerable code from executing. Our approach is complementary to Talos as we provide a more efficient and robust response to newly discovered vulnerabilities at the package level while their approach can disable vulnerable pieces of code at a finer-grained level.

Security-aware dependency management. Recently, on the GitHub marketplace, there are two general trends for security-aware dependency management: (1) apps that help developers keep dependencies up to date, and (2) apps that detect vulnerabilities in dependencies. Depfu²⁰ is an application in the first category which creates automatic pull requests to update dependencies in order to turn this task into a continuous process. Snyk²¹ belongs to the second category which helps developers track security vulnerabilities in dependencies. If a direct or transitive dependency is vulnerable, it provides an automated update to fix the vulnerability as a dependency update; if one does not exist, it provides proprietary patches. Our system focuses mostly on the second category and provides a mechanism to disable dependencies.

8 CONCLUSION

We presented a package-oriented debloating framework, PacJam, for adaptive and security-aware management of an application's dependent packages. PacJam enables package-level removal of security vulnerabilities in a manner that minimizes disruption to the application's desired usage scenarios. Our experiments on a suite of 10 widely used Linux applications demonstrate that PacJam can effectively debloat applications, and provide rapid response to newly discovered vulnerabilities in already installed packages.

ACKNOWLEDGMENTS

We thank the anonymous reviewers and Maverick Woo for their valuable feedback. This research was supported by ONR award (#N00014-18-1-2021) and partly by the National Research Foundation of Korea (NRF) grant funded by the Korea government (MSIT) (#2020R1G1A1101116, #2021R1A5A1021944).

REFERENCES

- Ioannis Agadakos, Di Jin, David Williams King, Vasileios P Kemerlis, and Georgios Portokalidis. 2019. Nibbler: debloating binary shared libraries. In Proceedings of the 35th Annual Computer Security Applications Conference (ACSAC).
- [2] Babak Amin Azad, Pierre Laperdrix, and Nick Nikiforakis. 2019. Less is More: Quantifying the Security Benefits of Debloating Web Applications. In 28th USENIX Security Symposium.
- [3] David M Beazley, Brian D Ward, and Ian R Cooke. 2001. The inside story on shared libraries and dynamic loading. Computing in Science & Engineering 3, 5.
- [4] M Brown and S Pande. 2019. Is less really more? towards better metrics for measuring security improvements realized through software debloating.
- [5] Daniele Cono D'Elia, Emilio Coppa, Simone Nicchi, Federico Palmaro, and Lorenzo Cavallaro. 2019. SoK: Using dynamic binary instrumentation for security (and how you may get caught red handed). In Proceedings of the ACM Asia Conference on Computer and Communications Security.
- [6] Constanze Dietrich, Katharina Krombholz, Kevin Borgolte, and Tobias Fiebig. 2018. Investigating system operators' perspective on security misconfigurations. In Proceedings of the 2018 ACM SIGSAC Conference on Computer and Communications Security, 1272–1289.

¹⁸https://developer.android.com/training/permissions/requesting

¹⁹https://support.google.com/android/answer/9431959

²⁰ https://depfu.com

²¹https://snyk.io

- [7] Sushant Dinesh, Nathan Burow, Dongyan Xu, and Mathias Payer. 2020. Retrowrite: Statically instrumenting cots binaries for fuzzing and sanitization. In Proceedings of the IEEE Symposium on Security and Privacy (S&P).
- [8] Masoud Ghaffarinia and Kevin W Hamlen. 2019. Binary Control-Flow Trimming. In Proceedings of the ACM SIGSAC Conference on Computer and Communications Security (CCS).
- [9] Kihong Heo, Woosuk Lee, Pardis Pashakhanloo, and Mayur Naik. 2018. Effective Program Debloating via Reinforcement Learning. In Proceedings of the ACM SIGSAC Conference on Computer and Communications Security (CCS).
- [10] Zhen Huang, Mariana D'Angelo, Dhaval Miyani, and David Lie. 2016. Talos: Neutralizing Vulnerabilities with Security Workarounds for Rapid Response. In Proceedings of the IEEE Symposium on Security and Privacy (S&P).
- [11] Yufei Jiang, Dinghao Wu, and Peng Liu. 2016. Jred: Program customization and bloatware mitigation based on static analysis. In Proceedings of the IEEE 40th Annual Computer Software and Applications Conference (COMPSAC).
- [12] Hyungjoon Koo, Seyedhamed Ghavamnia, and Michalis Polychronakis. 2019. Configuration-Driven Software Debloating. In Proceedings of the 12th European Workshop on Systems Security (EuroSec).
- [13] Frank Li and Vern Paxson. 2017. A large-scale empirical study of security patches. In Proceedings of the ACM SIGSAC Conference on Computer and Communications Security (CCS).
- [14] Chi-Keung Luk, Robert Cohn, Robert Muth, Harish Patil, Artur Klauser, Geoff Lowney, Steven Wallace, Vijay Janapa Reddi, and Kim Hazelwood. 2005. Pin: building customized program analysis tools with dynamic instrumentation. In Proceedings of the ACM SIGPLAN International Conference on Programming Language Design and Implementation (PLDI).
- [15] A Machiry, N Redini, E Camellini, C Kruegel, and G Vigna. 2020. SPIDER: Enabling Fast Patch Propagation in Related Software Repositories. In Proceedings of the IEEE Symposium on Security and Privacy (S&P).
- [16] Gregory Malecha, Ashish Gehani, and Natarajan Shankar. 2015. Automated software winnowing. In Proceedings of the 30th Annual ACM Symposium on Applied Computing.
- [17] Girish Mururu, Chris Porter, Prithayan Barua, and Santosh Pande. 2020. BlankIt library debloating: getting what you want instead of cutting what you don't. In Proceedings of the ACM SIGPLAN International Conference on Programming Language Design and Implementation (PLDI).
- [18] Robert O'Callahan, Chris Jones, Nathan Froyd, Kyle Huey, Albert Noll, and Nimrod Partush. 2017. Engineering record and replay for deployability. In 2017 USENIX Annual Technical Conference (USENIX ATC 17). 377–389.
- [19] Chenxiong Qian, Hong Hu, Mansour Alharthi, Simon Pak Ho Chung, Taesoo Kim, and Wenke Lee. 2019. RAZOR: A Framework for Post-deployment Software Debloating. In Proceedings of the 28th USENIX Security Symposium.
- [20] Chenxiong Qian, Hyungjoon Koo, ChangSeok Oh, Taesoo Kim, and Wenke Lee. 2020. Slimium: Debloating the Chromium Browser with Feature Subsetting. In Proceedings of the 2020 ACM SIGSAC Conference on Computer and Communications Security. 461–476.
- [21] Anh Quach, Aravind Prakash, and Lok Kwong Yan. 2018. Debloating Software through Piece-Wise Compilation and Loading. In Proceedings of the 27th USENIX Security Symposium.
- [22] Vaibhav Rastogi, Drew Davidson, Lorenzo De Carli, Somesh Jha, and Patrick McDaniel. 2017. Cimplifier: Automatically Debloating Containers. In Proceedings of the 11th Joint Meeting on Foundations of Software Engineering (FSE).
- [23] Nilo Redini, Ruoyu Wang, Aravind Machiry, Yan Shoshitaishvili, Giovanni Vigna, and Christopher Kruegel. 2019. BinTrimmer: Towards Static Binary Debloating Through Abstract Interpretation. In Detection of Intrusions and Malware, and Vulnerability Assessment (DIMVA).
- [24] Gregor Richards, Sylvain Lebresne, Brian Burg, and Jan Vitek. 2010. An analysis of the dynamic behavior of JavaScript programs. In Proceedings of the 31st ACM SIGPLAN Conference on Programming Language Design and Implementation. 1–12.
- [25] Konstantin Serebryany, Derek Bruening, Alexander Potapenko, and Dmitriy Vyukov. 2012. AddressSanitizer: A fast address sanity checker. In Proceedings of the USENIX Annual Technical Conference (ATC).
- [26] Hashim Sharif, Muhammad Abubakar, Ashish Gehani, and Fareed Zaffar. 2018. TRIMMER: application specialization for code debloating. In Proceedings of the 33rd ACM/IEEE International Conference on Automated Software Engineering.
- [27] Benjamin Shteinfeld. [n.d.]. LibFilter: Debloating Dynamically-Linked Libraries through Binary Recompilation. ([n.d.]).
- [28] Yulei Sui and Jingling Xue. 2016. SVF: interprocedural static value-flow analysis in LLVM. In Proceedings of the 25th International Conference on Compiler Construction.
- [29] Paulo Trezentos, Inês Lynce, and Arlindo L. Oliveira. 2010. Apt-pbo: solving the software dependency problem using pseudo-boolean optimization. In Proceedings of the 25th IEEE/ACM International Conference on Automated Software Engineering.
- [30] Chris Tucker, David Shuffelton, Ranjit Jhala, and Sorin Lerner. 2007. Opium: Optimal package install/uninstall manager. In Proceedings of the 29th International Conference on Software Engineering (ICSE).
- [31] Insu Yun, Sangho Lee, Meng Xu, Yeongjin Jang, and Taesoo Kim. 2018. QSYM: A practical concolic execution engine tailored for hybrid fuzzing. In Proceedings of

A APPENDICES

A.1 Usage Scenarios

We selected these test cases from multiple sources to reflect a variety of use cases. Particularly, for command-line applications, we draw use cases from:

- (1) Online tutorials. We google the term "X tutorial" where X is the application name, and collect all commands from web pages that appear on the first two pages of the search result.
- (2) StackOverflow. We use StackOverflow to search each application's name, sort the results by the number of upvotes, and crawl the first three pages to collect all the commands from the accepted answers.
- (3) Commandline Fu. We search the name of the command in Commandline Fu 22 and collect all results with at least one upvote.
- (4) Test Suite. We collect commands included by the developers in the application's regression test-suite.

For firefox and chromium, we collect the top 500 websites from Alexa. We then open, browse, scroll, and randomly interact with different elements of the page. In Section 4.3, we demonstrate the adequacy of these test cases.

Finally, for gimp, vlc, and xpdf, we survey their manuals to find the media formats they support. For each format X, we collected all files of the format on the first three pages of Google search, querying "sample X files", where X is a format depending on the application. The use cases comprise of opening these file formats as well as basic interactions with the graphical user interface. In particular, for gimp, we make new documents, save files, use the brush, and apply image transformations; for vlc, we play and pause video and audio files in the supported formats, add and remove subtitles, change sound level, and stream video from a Youtube link; for xpdf, we open, scroll, zoom, and print documents.

A.2 Chromium Case study

Chromium. As shown in Table 3, PacJam debloats chromium by removing 59% of the dependencies. However, 1ibxm12 is not debloated because most web pages need it. Specifically, 350 out of top 500 websites on Alexa need it. Consider the deployment of PacJam-debloated chromium, i.e., chromium_{pac} (Figure 7) with default post-deployment policy (permissive with sanitization) along with autorespond to provide a *secure dependency lifecycle*. When a shadow package is needed, we use a sanitized version (i.e., package compiled with address sanitizer) of the corresponding package.

 $^{^{22}} https://command line fu.com\\$

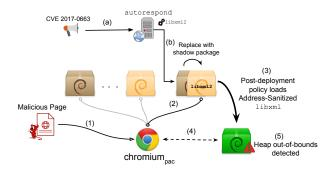


Figure 7: autorespond disables (a-b) libxml from CVE-2017-0663 announcement and PACJAM debloated chromium prevents execution of a malicious webpage trying to exploit the CVE.

```
// ReadIndex could be more than the size of PossibleIdNSize array
if (DataStream.read(&PossibleIdNSize[ReadIndex++], 1) == 0) {
    return NULL;
}
ReadSize++;
} while (!bFound && MaxDataSize > ReadSize);
```

Listing 1: CVE-2019-13615: Out-of-bounds access in libebml that is prevented by PACJAM by using Address Sanitizer enabled libebml.

Consider CVE-2017-0663, a severe heap buffer over-flow vulnerability found in libxml2 on May 17, 2017 on OSS-Fuzz. Once the announcement is made, autorespond disables libxml2 by replacing it with the shadow package on the user's machine until an official fix is available, as shown by (a) and (b) in Figure 7. It took two months to fix the CVE²³. Before the fix is released, if the user inadvertently (or lured by an attacker) visits a malicious web page that tries to exploit CVE-2017-0663 and requires libxml2, our post-deployment policy, i.e., permissive with sanitized packages loads the sanitized version of libxml2. However, in the sanitized package all memory access are checked to be in-bounds thus preventing CVE-2017-0663, as shown by (1) - (5) in Figure 7. Furthermore, all the benign web pages that require libxml2 execute properly as they do not try to exploit any vulnerability, with a small overhead of less than 950ms caused by the address sanitization.

A.3 Unique Gadgets

In this section, we provide the definition of *unique* gadgets. According to the documentation of GadgetSetAnalyzer, two gadgets are equal if they consist of the same sequence of equivalent instructions. Instructions are equivalent if they are the exact same instruction with a single exception: if two instructions are intermediate branches for multi-branch gadgets, they are considered equivalent if the opcodes are the same, their first operands are constants, and their second operands are None.

 $^{^{23}} According \ to \ https://tracker.debian.org/news/865443.$